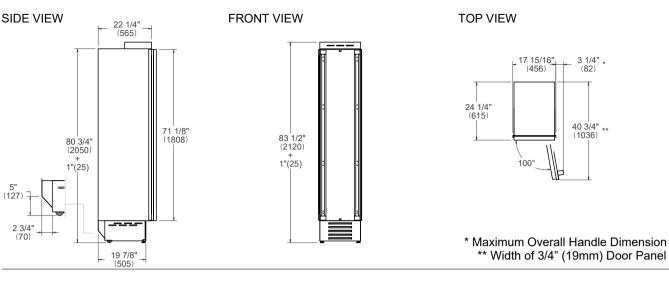
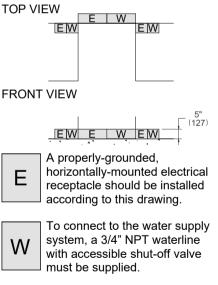
PRODUCT DIMENSIONS



ELECTRICAL & WATER CONNECTION

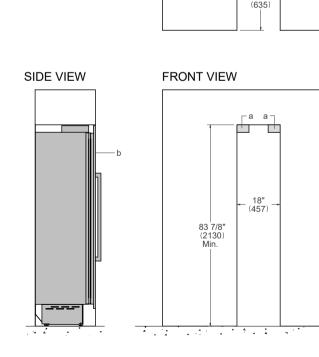


Connection(s) placement within the opening may require additional cabinet depth.

INSTALLATION REQUIREMENTS

If the appliance(s) is not connected through the side profile trims to secured cabinetry anti-tip brackets must be installed.

CUTOUT DIMENSIONS



TOP VIEW

25"

- (a) Area to be left clear for the anti-tipping brackets $-3^{"}1/2x5^{"}$ (82x127mm)
- (b) Panel dimensions available on Built-in Food Preservation Design Guide or Installation Manual